

## Warewashing green&clean Hood Type, Automatic with ZERO LIME Device, Filtering System & Detergent Dispenser

ITEM #		
MODEL #		
NAME #		
SIS #		
AIA #		



504292 (EHT8TILG)

Hood Type Dishwasher, with double skin insulated automatic hood, Wash Safe Control, ZERO LIME Device, CLEAR BLUE Filtering System, built-in detergent and rinse aid dispenser and drain pump, 80r/h

## **Short Form Specification**

#### Item No.

Unit to be 304 Stainless steel construction to include automatic double skin insulated hood, external, front and side panels, wash tank, tank filter plus wash and rinse arms. Uses 2 liters of clean water per final rinse cycle. 84°C rinse temperature and pressure guaranteed by AISI 304 built in atmospheric boiler and built in rinse booster pump. Washing performance is guaranteed by a powerful 0.8 kW wash pump and upper and lower stainless steel revolving washing spray arms. ZERO LIME Device automatically de-scales the whole hydraulic circuit and washing chamber. Unit to feature "WASH SAFE CONTROL" led light. Green light will indicate that all items washed have been properly rinsed. CLEAR BLUE filtering system removes majority of soil from the wash water. The unit shall include drain pump, detergent dispenser and rinse aid dispenser pump and is equipped with flexible fill hoses. Convertible from straight to corner operation and delivered on height-adjustable feet.

#### **Main Features**

- CLEAR BLUE advanced filtering system provides cleaner wash water and higher active detergent thus ensuring better washing performances and lower running costs.
- NSF/ANSI 3 and DIN 10512 compliant.
- Maximum capacity per hour of 80 racks or 1.440 dishes (High productivity mode) easy to switch to 63 racks or 1.134 dishes (NSF/ANSI 3 mode) by pressing a button.
- Built-in atmospheric boiler sized to raise incoming water to a minimum of minimum 84 °C for sanitizing rinse. No external booster is required. Constant temperature of 84 °C throughout the rinsing cycle regardless of the network's water pressure.
- Green light of "WASH SAFE CONTROL" confirms that items have been rinsed properly.
- Unique temperature interlock guarantees required temperatures in both the wash and final rinse in case of emergency cold water feeding.
- Slanted wash arms and sloped ceiling to avoid detergent-filled wash water dropping on clean dishes after the rinsing phase, thus guaranteeing ideal washing results.
- Incorporated Soft Start feature to offer additional protection to more delicate items.
- Automatic start on hood closure and automatic hood lifting when cycle ends.
- Cycle may be interrupted at any time by lifting the hood.
- Built-in rinse aid and detergent dispenser with automatic initial and continuous cycle loading for perfect result while minimizing service and maintenance needs
- Three phase electrical connection, convertible to single phase on-site.
- LED strip on the top keeps operator informed on machine status.
- State-of-the-art electronic controls with built-in programming, self-diagnostics for serviceability and automatic interior self-cleaning cycle.
- Automatic self-cleaning cycle and self-draining vertical wash pump and boiler to avoid bacteria proliferation.
- Boiler power setting from control panel to facilitate technician's operation when reducing total installed power, thus avoiding the need of machine opening.
- 45/84/150 seconds cycles (High productivity mode); 57/84/150 seconds cycles (NSF/ANSI 3 mode).
- IP25 protection against water jets, solid objects and small animals (larger than 6 mm).
- Built-in rinse aid dispenser with automatic initial and continuous cycle loading for perfect result while minimizing service and maintenance needs.

# Construction

- Element protection from dry fire and low water.
- Heavy duty Stainless steel construction. Internal cavity as well as exterior panels are in 304 series

#### APPROVAL:





### Warewashing green&clean Hood Type, Automatic with ZERO LIME Device, Filtering System & Detergent Dispenser

C L:			- 1
Stain	1655	SIE	9

- Pressed tank in front position to facilitate cleaning.
- Automatic double skin insulated hood.
- Specially designed Stainless steel wash/rinse arms and nozzles provide superior cleaning action.
- Revolving interchangeable Stainless steel wash/rinse arms above and below the rack, screw out for simple clean up.
- Pre-arranged for on-site HACCP implementation and Energy Management device.

   The state of the state
- Unit to include drain, detergent and rinse aid dispenser pumps
- Unit to include drain pump and rinse aid dispenser pump.

### Sustainability

- 10
- The machine can be connected to cold water.
- ZERO LIME Device ensures total scale removal from the boiler, the hydraulic circuits and the washing chamber allowing ultimate performances and lower energy consumption thanks to the high-efficiency heating element.
- Requires only 2 liters of water per washing cycle thus ensuring low energy, water, detergent and rinse aid consumption.

### **Included Accessories**

•	2 of Yellow cutlery container	PNC	864242	
•	1 of Basket for 18 dinner plates - yellow	PNC	867002	
•	1 of Basket for 48 small cups or 24	PNC	867007	
	cups - blue			

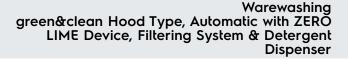
# **Optional Accessories**

<ul> <li>Kit 8 plastic boxes for cutlery - yellow</li> <li>12lt external manual water softener</li> <li>8lt external automatic water softener</li> <li>20lt external manual water softener</li> <li>Connectivity kit for Double Skin Hood Type Dishwashers (ECAP)</li> </ul>	PNC 780068 PNC 860412 PNC 860413 PNC 860430 PNC 864007	
<ul> <li>Stainless steel inlet hose kit</li> <li>Filter for partial demineralization</li> <li>Kit to measure total and partial water hardness</li> </ul>	PNC 864016 PNC 864017 PNC 864050	
<ul> <li>Yellow cutlery container</li> <li>Filter for total demineralization</li> <li>External reverse osmosis filter for single tank Dishwashers with atmosphere boiler and Ovens</li> </ul>	PNC 864242 PNC 864367 PNC 864388	
<ul> <li>Pressure reducer for single tank dishwasher</li> </ul>	PNC 864461	
<ul> <li>Kit of rack and support to wash fryer basket</li> <li>Kit of 100mm feet for Hood Type Dishwasher</li> </ul>	PNC 864463 PNC 864464	
Frontal control panel for double skin automatic Hood Type Dishwasher	PNC 864466	
Feet for Hood type dishwashers - marine	PNC 865492	
Extra heavy rack support for hood type dishwasher	PNC 865493	
<ul> <li>Kit 4 plastic boxes for cutlery - yellow</li> <li>Basket for 6 trays 530x370 mm - red</li> <li>Basket for 12 soup bowls - green</li> <li>Basket for 18 dinner plates - yellow</li> <li>Basket for 48 small cups or 24 cups - blue</li> </ul>	PNC 865574 PNC 866743 PNC 867000 PNC 867002 PNC 867007	
<ul> <li>Basket for bulk cutlery-capacity: 100 pieces - brown</li> </ul>	PNC 867009	

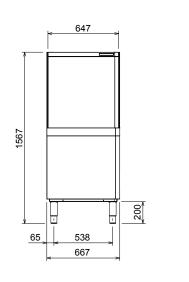
	Cover rack for small and light items (500x500 baskets)	PNC 867016	
	Baskets for 25 tilted glasses (h 120 mm - diam 80 mm) - blue	PNC 867021	
	Basket for 16 vertical glasses (h 70 mm - diam 100 mm) - blue	PNC 867023	
•	Basket semi-professional 500x500x190mm	PNC 867024	

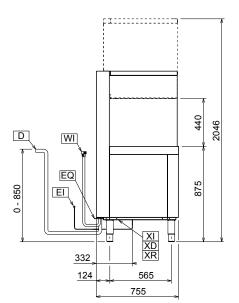
• Baskets for 16 tilted glasses (h 220 mm PNC 867040

- diam 100 mm) - blue









CWI1 = Cold Water inlet 1 (cleaning)
D = Drain

EI = Electrical inlet (power)

EO = Electrical Outlet HWI = Hot water inlet WI = Water inlet

XD = Detergent connection

### Electric

Front

Side

Chemicals inlet (generic)

Top

Rinse aid connection

Supply voltage:

**504292 (EHT8TILG)** 400 V/3N ph/50 Hz **Convertible to**: 230V 1N~; 230V 3~

**Default Installed Power:** 9.9 kW **Reducible Installed Power:**\* 6.9 kW

**Boiler Heating Elements** 

Power: 9 kW
Boiler Reducible To:\* 6 kW
Tank heating elements: 3 kW

#### Water:

Drain line size: 20.5mm
Inlet water supply pressure: 0.5-7 bar
Boiler Capacity (It): 12
Tank Capacity (It): 24

## **Key Information:**

N° of cycles: 3

**Duration cycle:\*** 45/84/150 sec.

Duration cycle - NSF/ANSI

**3 compliant:** 57/84/150 sec.

Racks per hour:\* 80

Racks per hour - NSF/ANSI

**3 compliant:** 63 Dishes per hour:\* 1440

Dishes per hour - NSF/ANSI

**3 compliant:** 1134 **Wash temperature:** 55-65 °C

Wash temperature - NSF/

ANSI 3 compliant: 75 °C
Rinse temperature: 84 °C
External dimensions, Width: 667 mm
External dimensions, Depth: 755 mm
External dimensions, Height: 1567 mm
Net weight: 119 kg
Shipping weight: 142 kg
Shipping volume: 1.01 m³

Packaging size

(WxDxH): 760x670x1630 mm

- \* According to market standard, the productivity is declared at an inlet water supply temperature of 50°C . If the water is supplied at 65°C, the power can be reduced by 3 kW without any loss in productivity.
- \*\* When connected to cold water, the cycle time will be prolonged accordingly. The machine will have productivity per hour of 48 racks at 10°C supply temperature or 55 racks at 20°C supply temperature

#### Air Emission:

Latent heat: 500 W Sensible heat: 2000 W

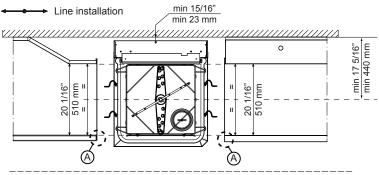
### Sustainability

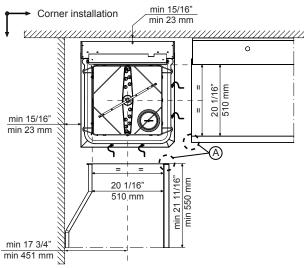
Water supply temperature\*: 10-65 °C

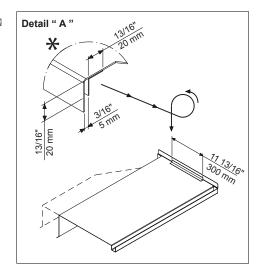
Water consumption per cycle (It): 2
Noise level: <63 dBA

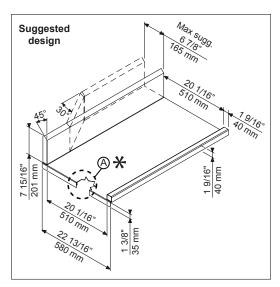


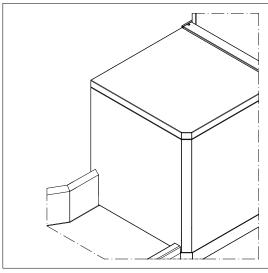
# Recommended table connection











All tables must be connected to the dishwashing units according to local regulations and industry standards which may differ from the recommendations herein suggested. Electrolux Professional is not liable for any failure in complying with local design standards.

Doc Nr: 59566BD00









